


UNIVERSITY OF CAMBRIDGE INTERNATIONAL EXAMINATIONS General Certificate of Education Advanced Subsidiary Level and Advanced Level

PHYSICS 9702/35

Paper 3 Advanced Practical Skills 1 CONFIDENTIAL INSTRUCTIONS

October/November 2013



Great care should be taken to ensure that any confidential information given does not reach the candidates either directly or indirectly.

No access to the Question Paper is permitted in advance of the examination.

If you have any problems or queries regarding these Instructions, please contact Cambridge

by e-mail: info@cie.org.uk, by phone: +44 1223 553554, by fax: +44 1223 553558,

stating the Centre number, the nature of the query and the syllabus number quoted above.

This document consists of 7 printed pages and 1 blank page.

DC (LEG/SW) 67312/3 © UCLES 2013



[Turn over

Preparing apparatus

These instructions detail the apparatus required for the experiments in the Question Paper. It is essential that absolute confidentiality is maintained in advance of the examination: the contents of these instructions must not be revealed either directly or indirectly to candidates.

No access is permitted to the Question Paper in advance of the examination.

If you have problems or queries regarding these instructions, please contact Cambridge:

by e-mail: info@cie.org.uk, or by telephone: +44 1223 553554, or by fax: +44 1223 553558,

stating the nature of the query and quoting the syllabus and paper numbers (9702/35).

It is assumed that the ordinary apparatus of a Physics laboratory will be available.

Number of sets of apparatus

The number of sets of apparatus provided for each experiment should be $\frac{1}{2}N$, where N is the number of candidates taking the examination. There should, in addition, be a few spare sets of apparatus available in case problems arise during the examination.

Organisation of the examination

Candidates should be allowed access to the apparatus for each experiment for one hour only. After spending one hour on one experiment, candidates should change over to the other experiment. The order in which a candidate attempts the two experiments is immaterial.

Assistance to Candidates

Candidates should be informed that, if they find themselves in real difficulty, they may ask the Supervisor for practical assistance, but that the extent of this assistance will be reported to the Examiner, who may make a deduction of marks.

Assistance should only be given:

when it is asked for by a candidate, or as directed in the Notes sections of these instructions, or where apparatus is seen to have developed a fault.

Assistance should be restricted to enabling candidates to make observations and measurements. Observations and measurements must not be made for candidates, and no help should be given with data analysis or evaluation.

All assistance given to candidates must be reported on the Supervisor's Report Form.

Faulty apparatus

In cases of faulty apparatus (not arising from a candidate's mishandling) that prevent the required measurements being taken, the Supervisor may allow extra time to give the candidate a fair opportunity to perform the experiment as if the fault had not been present. The candidate should use a spare copy of the Question Paper when the fault has been rectified or when working with a second set of apparatus.

Supervisor's Report

The Supervisor should complete the Supervisor's Report Form on pages 7 and 8 and enclose it in the envelope containing the answers of the candidates. If more than one envelope is used, a copy of the report must be enclosed in each envelope.

© UCLES 2013

Question 1

Apparatus requirements (per set of apparatus unless otherwise specified)

Two stands of height at least 60 cm.

Two bosses and two clamps.

Stopwatch reading to 0.1 s or better.

Pendulum bob attached to string of approximate length 70 cm.

Split cork or rubber bung.

Cylindrical wooden rod of length 55 cm and approximate diameter 2 cm. A length taken from a broom handle would be suitable. See Note 1.

Small closed hook. See Note 1.

Flat-headed nail of approximate length 5 cm and approximate diameter 2.5 mm. See Note 1.

Metre rule with a millimetre scale.

Notes

1 The hook should be inserted centrally into one end of the cylindrical wooden rod as shown in Fig. 1.1.



Fig. 1.1

The nail should be able to fit easily through the hook and it should be possible to grip the nail firmly in a clamp.

2 The apparatus should be laid out on the bench. If it is to be used by a second candidate, then it should be restored to its original state.

Information required by Examiners

Sample set of numerical results, clearly labelled "Supervisor's Results" and obtained out of sight of the candidates.

Question 2

Apparatus requirements (per set of apparatus unless otherwise specified)

Table tennis (ping-pong) ball of approximate mass 2g and approximate diameter 4.0 cm. See Note 1.

0.5 g of Blu-Tack.

10 g slotted mass.

Transparent cylindrical container of approximate diameter 10 cm and approximate height 20 cm. The container should be filled with water to within 5 cm of the top. See Note 2.

Two rubber bands of approximate circumference 20 cm. See Note 3.

20 ml plastic syringe.

Small beaker (any size) containing 100 cm³ of water.

30 cm ruler with a millimetre scale.

Paper towels.

Notes

1 A hole of approximate diameter 5 mm should be made in the ball as shown in Fig. 2.1.

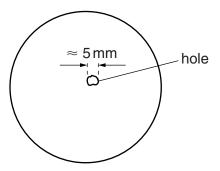


Fig. 2.1

2 The shape of the base of the container is not important. The bottom half of a large plastic drinks bottle with the label removed would be suitable.

© UCLES 2013 9702/35/CI/O/N/13

3 It should be possible for the candidate to place the rubber bands around the cylindrical container without them slipping off, as shown in Fig. 2.2.

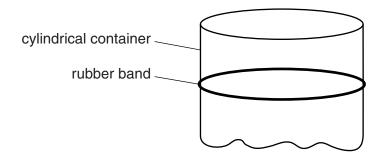


Fig. 2.2

The apparatus should be laid out on the bench. If it is to be used by a second candidate, then it should be restored to its original state with the rubber bands removed from the cylindrical container. The ball and Blu-Tack should be removed. A new ball (with hole) and new Blu-Tack should be provided.

Information required by Examiners

Sample set of numerical results, clearly labelled "Supervisor's Results" and obtained out of sight of the candidates.

BLANK PAGE

Permission to reproduce items where third-party owned material protected by copyright is included has been sought and cleared where possible. Every reasonable effort has been made by the publisher (UCLES) to trace copyright holders, but if any items requiring clearance have unwittingly been included, the publisher will be pleased to make amends at the earliest possible opportunity.

University of Cambridge International Examinations is part of the Cambridge Assessment Group. Cambridge Assessment is the brand name of University of Cambridge Local Examinations Syndicate (UCLES), which is itself a department of the University of Cambridge.

© UCLES 2013

This form should be completed and sent to the Examiner with the scripts.

SUPERVISOR'S REPORT FORM

General Certificate of Education Advanced Subsidiary Level and Advanced Level

October/November Session 2013

The Supervisor's Report should give full details of:

- (a) any help given to a candidate (including the nature of the help given and the name and candidate number of the candidate);
- **(b)** any cases of faulty apparatus (including the nature of the problem, the action taken to rectify it, any additional time allowed, and the name and candidate number of the candidate);
- (c) any accidents that occurred during the examination;
- (d) any other difficulties experienced by candidates, or any other information that is likely to assist the Examiner, especially if this information cannot be discovered in the scripts.

Cases of individual hardship, such as illness, bereavement or disability, should be reported direct to Cambridge on the normal Special Consideration form.

Information required by Examiners

For each question, please enclose a sample set of numerical results, obtained out of sight of the candidates and clearly labelled "Supervisor's Results".

Supervisor's Report



Supervisor's	Panart /	(continued)
Supervisor s	Report	(continuea)

Declaration

(to be signed by the Supervisor)

The preparation of this practical examination has been carried out so as to maintain fully the security of the examination.

Signed
Name
Centre number
Name of Centre

© UCLES 2013 9702/35/CI/O/N/13